



ANNUAL REPORT













Community Impact



Support from community businesses, leaders, and individuals is the foundation on which the Humane Society of Tampa Bay builds and sustains the incredibly important work done on behalf of homeless animals.



HSTB serves Tampa Bay through collaboration, innovative programming, and outreach initiatives that make a measurable impact and create a more humane community for all its citizens, human and animal.

Core Programs



Adoptions
Animal Intake
Lost & Found pets
Rehoming Advice
Animal Rescue & Transport



Online Pharmacy Spay/Neuter Services Specialty Care & Surgery Wellness & Preventative Care Vaccinations & Diagnostics



CARE
Affordable Veterinary Care
ANIMEALS Pet Food Delivery
Weekly Pet Pantry
Free Vaccination Clinics

COMMUNITY



OUTREACH
Foster Care
Humane Education
Special Events
Volunteering



FERAL CATS

Humane Trap Rental

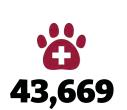
Spay/Neuter

Vaccinations & Ear-tipping

Working Cat Adoptions

11,122 animals saved





OWNED PETS SEEN at the hospital



received TNVR services



87¢

PER DOLLAR goes towards the animals



SURGERIES PERFORMED

at the hospital & shelter



201,026

POUNDS OF FREE PET FOOD

given away to keep pets in their homes







PERFECT SCORE

HSTB received 100% ratings in all four Charity Navigator categories.

The Humane Society of Tampa Bay was awarded a perfect score of 100% in all four (4) rating categories of Charity Navigator. **Fewer than**



1/10th of 1% of all non-profits (including non-animal charities) receive a perfect score, and the Humane Society of Tampa Bay, Tampa's hometown shelter, is one of them!

A Charity Navigator 4-Star Rating demonstrates the following:

- RSTB is **MAKING A MEASURABLE IMPACT** in the community
- HSTB is **COMMITTED TO THE HIGHEST ETHICAL STANDARDS**, business practices, and transparency
- HSTB **CONTRIBUTES TO A SAFER, MORE HUMANE COMMUNITY** for both animals and people
- HSTB is **A NATIONAL LEADER** in animal welfare



CATEGORY 1: IMPACT & RESULTS



CATEGORY 3:
CULTURE & COMMUNITY



CATEGORY 2:
ACCOUNTABILITY & FINANCE



CATEGORY 4: **LEADERSHIP** & **ADAPTABILITY**



_

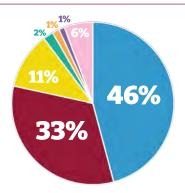
Statement of Activities ___

CHANGES IN NET ASSETS WITHOUT DONOR RESTRICTIONS

DONOR RESTRICTIONS		
REVENUES & SUPPORT	2023	2022
Contributions	4 672 047	F 407 077
Program services, net of discounts	4,673,947	5,487,377
	5,349,448	4,990,892
Grants	189,349	141,088
In-kind contributions	281,456	322,266
Other income	<u>155,383</u>	150,221
	10,649,583	11,091,844
Product sales	2,342,399	2,291,639
Less cost of goods sold	(1,420,488)	(1,343,090)
	921,911	948,549
Special events	1,758,589	1,824,061
	(621,301)	(578,384)
Less direct costs of special events		
	1,137,288	1,245,677
Net assets released from restrictions	140,954	143,098
TOTAL REVENUES WITHOUT DONOR RESTRICTIONS	12,849,736	13.429.168
DONOR RESTRICTIONS	12,043,730	13,423,100
EXPENSES	2023	2022
PROGRAM SERVICES:		
Shelter / Adoption Center	5,833,422	5,706,856
Community outreach	1,191,551	1,084,084
	4,659,863	4,533,559
Animal Hospital		
Total program services	11,684,836	11,324,499
SUPPORT SERVICES:		
Management and general	586,781	636,508
Fundraising and development	1,218,546	1,001,491
Total support services	1,805,327	1,637,999
Total Support Sci Mees		
TOTAL EXPENSES	13,490,163	12,962,498
CHANGE IN NET ASSETS WITHOUT DONOR		
RESTRICTIONS BEFORE OTHER CHANGES	(640,427)	466.670
RESTRICTIONS BEFORE OTHER CHANGES	(040,427)	400,070
OTHER CHANGES		
Investment return	766,139	(1,034,990)
Gain (loss) on disposal of property and equipment	0	Ú
dain (1055) on disposal of property and equipment		
CHANGE IN NET ASSETS WITHOUT		
DONOR RESTRICTIONS	125,712	(568,320)
CHANGES IN NET ASSETS WITH		
CHANGES IN NET ASSETS WITH DONOR RESTRICTIONS		
	104 440	124 400
Contributions	181,412	124,480
Investment return	17,265	(17,812)
Net assets released from restrictions	(140,954)	(143,098)
INCREASE (DECREASE) IN NET ASSETS		
WITH DONOR RESTRICTIONS	57,723	(36,430)
CHANGE IN NET ASSETS	183,435	(604,750)
	25,842,880	
Net assets, beginning of year		26,447,630
Net assets, end of year	26,026,315	25,842,880

2023 Revenue

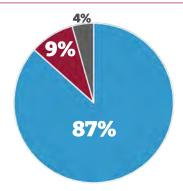
Program Services	46%
Contributions	33%
Wills & Bequests	11%
In-Kind	2%
Grants	1%
Other Income	1%
Investment Return	6%



2023 Expense

Program Services	87 %
Fundraising	9%

Administration4%



In 2023

87¢ OF EVERY DOLLAR

went to homeless animals through HSTB's life-saving programs.









2023 Donors are listed at HumaneSocietyTampa.org/2023-donors



LOCATIONS | HOURS | CONTACT INFORMATION



Open Daily

10AM - 5PM: Adoptions

8:30AM - 5PM: Intake/other services

3607 N. Armenia Avenue

Tampa, FL 33607 813.876.7138

Adoptions & Community Care adopt@humanesocietytampa.org

Pet or Stray Surrender

intake@humanesocietytampa.org

Community Outreach

communications@humanesocietytampa.org

Development

development@humanesocietytampa.org











Open Monday – Saturday

8AM - 3PM (closed Sunday)

3809 N. Armenia Avenue Tampa, FL 33607

813.870.3304

Hospital Services

ahc@humanesocietytampa.org

TNVR Services

tnvr@humanesocietytampa.org

YOUR SUPPORT KEEPS LIFESAVING PROGRAMS STRONG

WAYS TO GIVE

- Corporate Partnerships
- One-Time Donation
- Monthly Giving
- Planned Giving
- Purchase from HSTB's Wishlist
- Vehicle Donation

WAYS TO FUNDRAISE

- Corporate Givebacks
- Fundraise on Facebook
- Sponsor an HSTB Fundraising Event
- Attend an HSTB Fundraising Event

HumaneSocietyTampa.org/give

The Humane Society of Tampa Bay, a 501(c)(3) nonprofit organization, provides shelter for homeless & at risk animals, adoptions, hospital and TNVR services for the general public; operates independently from the Humane Society of the United States. The Humane Society of Tampa Bay does not receive funding from national welfare organizations, the State of Florida, or the Federal Government. TAX ID: 59-0799907

